

PERFORMANCE SPECIFICATIONS	
VOLTAGE:	1 KV DC
CURRENT:	5 AMPS
TEMPERATURE:	-55°C TO 200°C

REFER TO INSTRUCTION SHEET "NS18065" FOR PLUG ASSEMBLY INSTRUCTIONS.

PROPRIETARY AND CONFIDENTIAL

THE INFORMATION CONTAINED IN THIS DRAWING IS THE SOLE PROPERTY OF SOLID SEALING TECHNOLOGY. ANY REPRODUCTION IN PART OR AS A WHOLE WITHOUT THE WRITTEN PERMISSION OF SOLID SEALING TECHNOLOGY IS PROHIBITED.

THIRD ANGLE PROJECTION

TITLE

10 PIN AIR SIDE PLUG MIL-C-26482



REV. | APP'D | DATE | SCALE 2:1 | DIMENSIONS IN | INCHES [mm] | ENG APPR. | MH | 06/05/2008 | DATE | SCALE 2:1 | DIMENSIONS IN | INCHES [mm] | ENG APPR. | MH | 06/05/2008 | DATE | SCALE 2:1 | DIMENSIONS IN | INCHES [mm] | ENG APPR. | MH | 06/05/2008 | DATE | SCALE 2:1 | DIMENSIONS IN | INCHES [mm] | ENG APPR. | MH | 06/05/2008 | DATE | SCALE 2:1 | DIMENSIONS IN | INCHES [mm] | ENG APPR. | MH | 06/05/2008 | DATE | SCALE 2:1 | DIMENSIONS IN | INCHES [mm] | ENG APPR. | MH | 06/05/2008 | DATE | SCALE 2:1 | DIMENSIONS IN | INCHES [mm] | ENG APPR. | MH | 06/05/2008 | DATE | D

3 PINS



SINGLE ENDED FEEDTHROUGH: FA16820



DOUBLE ENDED FEEDTHROUGH: FA16822





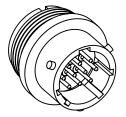
SINGLE ENDED FEEDTHROUGH: FA16808



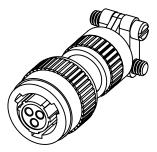
DOUBLE ENDED FEEDTHROUGH: FA16809*



SINGLE ENDED FEEDTHROUGH: FA13003




DOUBLE ENDED FEEDTHROUGH: FA12933*



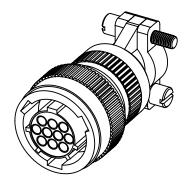
AIR SIDE PLUG (CRIMP): KT18063 AIR SIDE PLUG (SOLDER): FP18062

VACUUM SIDE PLUG

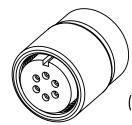
(DOUBLE ENDED ONLY): FA18064



AIR SIDE PLUG (CRIMP): KT18065* AIR SIDE PLUG (SOLDER): FP18066



AIR SIDE PLUG (CRIMP): KT14378* AIR SIDE PLUG (SOLDER): FP14900



VACUUM SIDE PLUG (DOUBLE ENDED ONLY): FA18067*



VACUUM SIDE PLUG (DOUBLE ENDED ONLY): FA13461*

*THERMOCOUPLE TYPE K **OPTION AVAILABLE**

PROPRIETARY AND CONFIDENTIAL

THE INFORMATION CONTAINED IN THIS DRAWING IS THE SOLE PROPERTY OF SOLID SEALING TECHNOLOGY. ANY

SCALE 1:1

MPCL0163-11



TITI F

26482 SERIES FAMILY

DATE

01/22/2025

REPRODUCTION IN PART OR AS A WHOLE WITHOUT THE WRITTEN PERMISSION OF SOLID SEALING TECHNOLOGY IS PROHIBITED.

> DIMENSIONS IN INCHES [mm]

8/19/2021 DRAWN ENG APPR. JF 1/27/2022

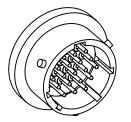
REV: A2

SOLID SEALING TECHNOLOGY

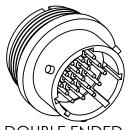
WWW.SOLIDSEALING.COM

SALES DWG NO. 26482 SERIES REV. A2

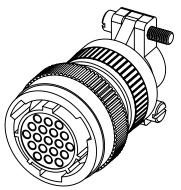
19 PINS



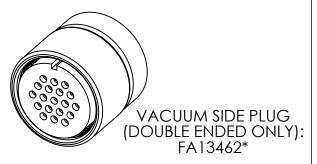
SINGLE ENDED FEEDTHROUGH: FA13002



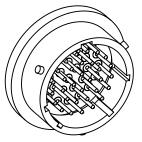
DOUBLE ENDED FEEDTHROUGH: FA12932*



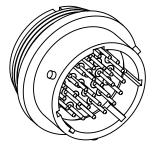
AIR SIDE PLUG (CRIMP): KT14379* AIR SIDE PLUG (SOLDER): FP14901



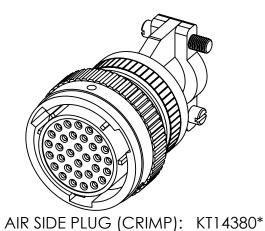
32 PINS



SINGLE ENDED FEEDTHROUGH: FA13001



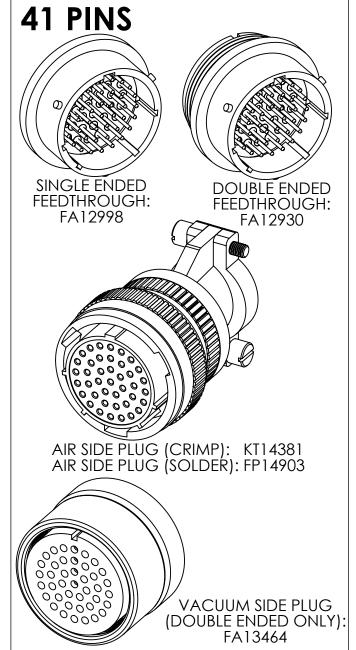
DOUBLE ENDED FEEDTHROUGH: FA12931*





AIR SIDE PLUG (SOLDER): FP14902

*THERMOCOUPLE TYPE K OPTION AVAILABLE





THE INFORMATION CONTAINED IN THIS DRAWING IS THE SOLE PROPERTY OF SOLID SEALING TECHNOLOGY, ANY REPRODUCTION IN PART OR AS A WHOLE WITHOUT THE WRITTEN PERMISSION OF SOLID SEALING TECHNOLOGY IS PROHIBITED.



TITLE

26482 SERIES FAMILY



SOLID SEALING TECHNOLOGY

WWW.SOLIDSEALING.COM
SALES DWG NO. 26482 SERIES REV. A2

 REV.
 APP'D
 DATE
 SCALE 1:1
 DIMENSIONS IN INCHES [mm]

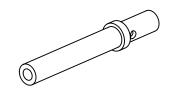
 A2
 JF
 01/22/2025
 MPCL0054-02
 INCHES [mm]

DRAWN CW 8/19/2021

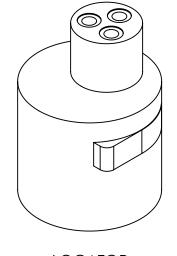
BNG APPR. JF 1/27/2022

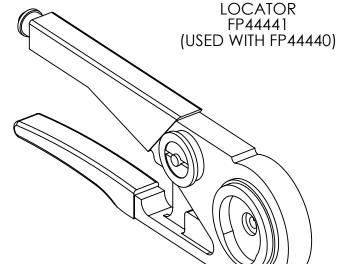
REV: A2

CONTACTS/WIRE/CRIMP TOOL/LOCATOR

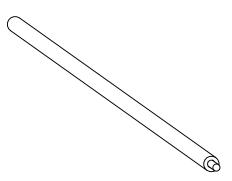


CRIMP CONTACTS
KT13353 (COPPER ALLOY)
KT13353-02 (CHROMEL)**
KT13353-03 (ALUMEL)**
KT13353-11 (COPPER ALLOY,
NO COLOR BANDS)





CRIMP TOOL FP44440



22 AWG WIRE KAPTON (CUSTOM LENGTHS AVAILABLE) FA15065

**THERMOCOUPLE TYPE K CRIMP CONTACTS

PROPRIETARY AND CONFIDENTIAL

THE INFORMATION CONTAINED IN THIS DRAWING IS THE SOLE PROPERTY OF SOLID SEALING TECHNOLOGY, ANY REPRODUCTION IN PART OR AS A WHOLE WITHOUT THE WRITTEN PERMISSION OF SOLID SEALING TECHNOLOGY IS PROHIBITED.



TITLE

26482 SERIES FAMILY



SOLID SEALING TECHNOLOGY

 REV.
 APP'D
 DATE
 SCALE 1:1

 A2
 JF
 01/22/2025
 ACDCN010-1ST

DIMENSIONS IN INCHES [mm]

DRAWN CW 8/19/2021
10 ENG APPR. JF 1/27/2022

REV: A2

WWW.SOLIDSEALING.COM
SALES DWG NO. 26482 SERIES REV. A2